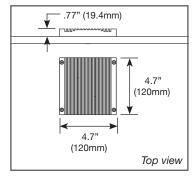
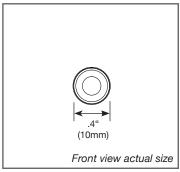


Project: Type:





MINUS ONE ELEMENTS

Low Voltage, Recessed Downlight - The Minus One Elements series by Apure brings sophistication to spaces exposed to the elements, water jets and rough seas with its never-before-seen performance combined with a glare-free appearance. A single high performance LED is combined with precision-focusing optics to create an unprecedented light fixture. A robust proprietary driver ensures equal light output, regardless of voltage drops. High-tech microprocessor-controlled, thermal management ensures reliability and a long life.

Construction

- Hard anodized aircraft grade aluminum heat sink
- Propriety optics for maximum light output
- 50,000 hours LED lifetime
- Fixture weight: 720g (1.58lbs)
- Operating Temperature: -10°C 50°C
- Not intended for steam rooms / saunas!

Light output

- 1140lm source light output
- Sharply defined 20° or 40° light output
- High performance Cree LED at various color temperatures available
- Color rendering index 90
- Microprocessor controlled thermal protection

Electrical Specifications

- Class 2 Fixture
- 14W Power Consumption
- Either MLV dimming or Lutron Hi-Lume 0.1% dimming. Dimming protocol is specific to each fixture, please check ordering info.
- 100W 24V DC Power supply required (powers up to 4 fixtures)
- Recommended wire, not included: min. 16 AWG Plenum rated (CMP) up to 150ft from remote transformer.

Installations

- The Minus One Elements series can be installed in a variety of different materials, including wood, fiberglass, metal, tile and drywall ceilings.
- Please complete the attached questionaire for material evaluation by Apure's engineering department for installation of the Minus One Elements series within your desired material.
- This fixture is not intended for saunas and steam rooms.

Listings / Patents

- ETL listed, Certified to UL 2108, UL 8750, IEC STD 60529, NEMA 250, UL 50E
- IP66 Rated Dust tight / Protected against powerful water jets
- Airtight rated / Chicago Plenum rated
- IC rated / Wet location listed
- Patent Pending





ORDERING INFORMATION

SERIES NO.	MODEL	TYPE	ORIENTATION	TEMP.	CRI	LENS	IP RATING	PROTOCOL
AM - Minus Series	1 - Minus One	1 - LED	F - Fixed	27 - 2700k 30 - 3000k 40 - 4000k	90 - 90 CRI	S - 20° Spot F - 40° Flood	IP - IP66 Rated	A - Standard MLV L - Lutron Hi-Lume
AM11F-	•	•		'		•		•

ORDERING EXAMPLE AM11F-4090FIPA



Project:	Туре:

Accessories

Required AccessoriesPart NumberCutsheet AvailableRelease DateApure Power Supply (100W 24VDC)AA3-100-LYesAvailableLutron Hi-Lume Premier Ecosystem Driver*L3D0-96W24V-UYes, Lutron.comSold by others

Custom Installation Types

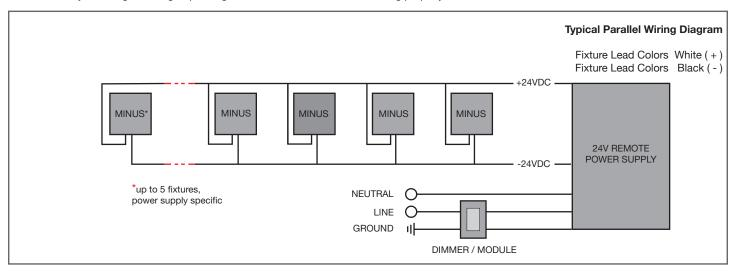
- The universal bracket (AA2-BRK-U) is intended only for drywall installations.
- System ceilings, stone, wood, fiberglass, tile and metal ceiling integrations are accomplished through custom fabrication by others.
- · Speak to an authorized Minus reseller for more information about custom ceiling integrations.
- · While Apure will make every effort to accomidate custom integrations, there are restrictions and not all materials are suitable for installations.
- Fixture must have a minimum clearance of 6 inches (15cm) below or horizontally from the light source at all times!
- Observe and follow all NEC codes, local and maritime codes, when applicable.
- · Read and adhere to all instructions supplied with each power supply and fixture!

Installation Instructions

Instructions for standard installations are available at apure-system.com and can be found on the resources page. For installations of the Minus One Elements fixture, project specific shop drawings are provided to the client by Apure.

Wiring Diagram

- Minus fixtures are to be wired to the power supply using min. 16AWG cable via parallel wiring.
- Operation of up to 4 fixtures per AA3-100-L (96W) power supply.
- Operation of up to 5 fixtures per Lutron (L3D0-96W24V-U) driver.
- Follow all instructions supplied by power supply / driver manufactuer!
- Before any mudding, finishing or painting test that all fixtures are functioning properly!





Project:	Туре:

Outdoor and Marine Custom Installation Questionnaire

The Minus One Element series is designed to allow installation in a variety of different materials. As with any special installation, there are limitations. To determine if an installation within your desired material is possible, please fill out the questionaire below and return it to your authorized Minus reseller for consideration. *All fields, including signature is required.*

Full Name						
Pro	pject Name	_				
Со	mpany Name	_				
Re	quired Questions					
1.	Where are you planning on installing this fixture? (circle one)	Interior / Exterior				
2.	Is this fixture being installed on a vessel?	Yes / No				
3.	If you selected exterior for question 2, is the structure open or closed? (circle or	e) Open / Closed				
4.	Is this for new construction or retrofit construction? (circle one)	New Construction / Retrofit Construction				
5.	Is the ceiling a plenum/air return ceiling? (circle one)	Yes / No				
6.	What material are you planning to install the fixture in?					
7.	Does the desired material have any certifications/listings? (circle one)	Yes / No				
8.	If you answered yes to question 7, what certifications/listings does the material	nave?				
9.	What is the total thickness of the desired material?	Thickness:Inches (cm)				
10.	What are the dimensions of the desired material? (Length and Width)	Length:Inches (cm)				
		Width:Inches (cm)				
11.	Does the ceiling material have additional backing material? (circle one)	Yes / No				
12.	If you answered yes to question 11, what is the backing material?					
13.	What is the total thickness of the backing material?	Inches (cm)				
14.	Can your installer route and/or cut the material according to shop drawings? (ci	cle one) Yes / No				
15.	Will the fixture has a one foot clearance below the opening?	Yes / No				
16.	Will the fixture be submerged under water? (circle one)	Yes / No				
17.	Will this fixture be installed in a steam room / sauna? (circle one)	Yes / No				
18.	What is the target installation date?					
19.	How many fixtures do you require for this project?					
	ditional Information assist our engineering team, provide specficiation sheets for the material in which	you would like to have the Minus One Elements Series installed				
l un and und rese	knowledgment / Signature Inderstand that the Minus One Element Series is a certified low voltage class 2 fixture all local and/or maritime codes when installing in the desired special material. I have that installation within the special material may not be possible. I understallers are not responsible for improper installation, code violations, or any damage netary.	ave completed the questionaire to the best of my ability and and accept that Apure Distribution, LLC and its authorized				
Sig	nature Printed Named	Date				
Em	ail Address					